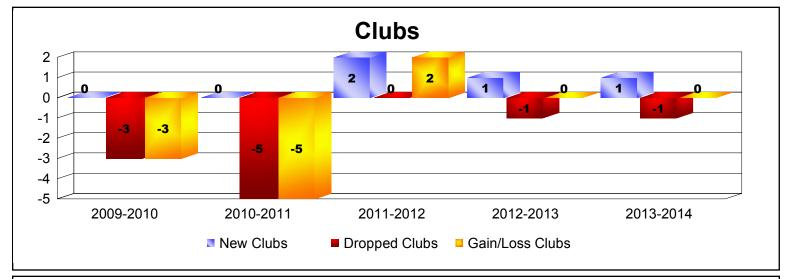
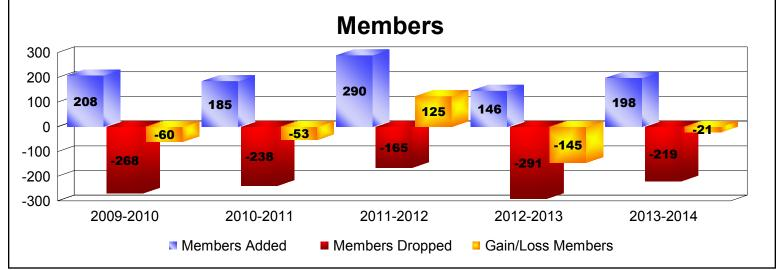
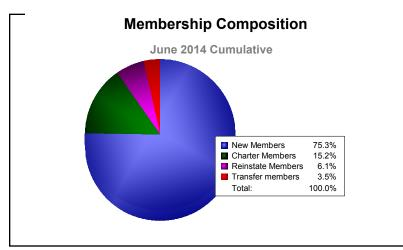
District 4 L5

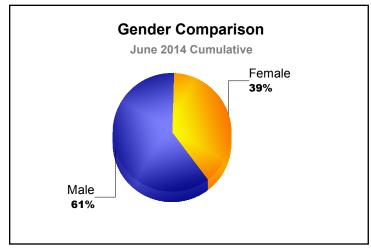
As of June 2014 Cumulative

Year	New Clubs	Dropped Clubs	Gain/ Loss Clubs	New Members	Charter Members	Reinstate Members	Transfer Members	Total Member Added	Total Members Dropped	Gain/ Loss Members
2009-2010	0	-3	-3	164	8	13	23	208	-268	-60
2010-2011	0	-5	-5	147	0	14	24	185	-238	-53
2011-2012	2	0	2	171	97	11	11	290	-165	125
2012-2013	1	-1	0	108	24	7	7	146	-291	-145
2013-2014	1	-1	0	149	30	12	7	198	-219	-21
Average	1	-2	-1	148	32	11	14	205	-236	-31









MBR0065 Page 1 of 1 9/2/2014 12:31:56PM